

**PureConnect®** 

2023 R2

Generated:

30-May-2023

Content last updated:

28-May-2020

See Change Log for summary of changes.

# **GENESYS**

# **CIC Virtualization**

## **Technical Reference**

### Abstract

This technical reference content describes the best practices and strategies for successfully deploying PureConnect products on a virtualized platform. The guidelines apply to Microsoft Hyper-V and VMware servers.

For the latest version of this document, see the PureConnect Documentation Library at: http://help.genesys.com/pureconnect.

For copyright and trademark information, see https://help.genesys.com/pureconnect/desktop/copyright\_and\_trademark\_information.htm.

## **Table of Contents**

Table of Contents	2
Introduction to virtualization	3
Characteristics of virtualization	4
Disk I/O	5
Locally attached storage	5
Storage Area Networks (SANs)	5
CPU resources and reservations	6
Network adapters	7
Multiple NICs	7
Hyper-V NIC configuration on HP servers	, 8
Virtual network adapter types	9
Emulated	9
Paravirtualized (VMWare)/Synthetic (Microsoft Hyper-V)	9
Recommendation	9
Memory allocation	10
Hardware recommendations for a host	11
Characteristics of PureConnect products	12
Supported for virtualization (Hyper-V and VMware)	12
Supported on VMware only	13
Products not supported for virtualization	13
Client application virtualization	13
	14
Virtualizing Interaction Media Server in a production environment	15
Expectations for virtualized Interaction Media Server Host recommendations for an Interaction Media Server virtual machine	
	16
Virtual machine requirements for Interaction Media Server	17
Required Interaction Media Server/CIC server configuration	17
Testing results of an Interaction Media Server guest in Hyper-V Networking issues	18 18
	21
Testing results of Interaction Media Server running natively on a Hyper-V host	
Sizing and performance of a virtual CIC server guest VM	22
Sizing the Customer Interaction Center server	22 22
Small implementation Medium implementation	22
Large implementation	22
Very large implementation	23
Using Customer Interaction Center with Interaction Process Automation (IPA)	23
Using Dialer-only or blended environments	24
Virtualizing PureConnect in Azure	25
Input/output operations per second (IOPs)	23 27
Dialer testing results with regard to IOPs	27
Interaction Dialer scenario #1	27
Interaction Dialer scenario #1	28
Hyper-V Live Migration and VMware VMotion	20
Data protection	31
	32
Logging drive Windows Dick Compression on Logging folders	32
Windows Disk Compression on Logging folders	
Disk type and size	33
Importance of a testing environment	34
Good things to know	35
Running with guest enhancers	35
Identifying a virtual machine from the PureConnect logs	35
Hosts with mismatched CPUs, MAC addresses, and licensing	36
Common issue	36
Rare issue	36
Change Log	37

# Introduction to virtualization

The purpose of this document is to provide guidelines for running PureConnect products on a virtualized platform. This information is based on tested configurations that are proven to provide the best experience for each product. The examples in this document are provided as a courtesy and must not be taken as exact representations of any customer environment. The configurations presented might not be the best solution for larger, more complex environments. The intent of this document is to demonstrate some best practices and to provide a resource for engineers before implementation.

#### Important!

Commercially-reasonable efforts have been made to test PureConnect products in virtualized environments and to document general best practices. Since virtualization is a wide subject area with many factors that influence performance, Genesys does not guarantee that these best practices provide trouble-free operation in your contact center, data, or network environments; accordingly, the virtualization information in this document is provided on an "as is" basis and any reliance on it is solely at your risk.

For information about tested third-party virtualization solutions, see <u>http://testlab.genesys.com/ProductsPage.aspx?</u> <u>ProductType=33</u>.

If you have questions regarding virtualization of PureConnect products, contact you sales representative.

# **Characteristics of virtualization**

Virtualization allows companies to take advantage of the same physical hardware to reduce costs and also provides a foundation for dynamic disaster recovery solutions. These aspects have benefits, but it is important to remember that the nature of virtualization leads to shared resources. *It is critical that you protect PureConnect products* from performance issues caused by the following example problems:

- Underperforming shared I/O
- Shared guest CPU starving
- Insufficient memory allocation
- Suboptimal network configuration
- Storage Area Network (SAN) transfers
- Provisioning new systems

Note: The PureConnect Customer Care is not responsible for the configuration or performance of your virtual environment.

# Disk I/O

Locally attached storage

Storage Area Networks (SANs)

### Locally attached storage

The host systems that house the guests have different options for physical storage. Locally-attached physical disks provide excellent performance and are relatively inexpensive. Locally attached storage is a good option for a smaller company that doesn't have a sufficient budget or doesn't want to make a strategic investment in a SAN.

The virtual guests that run on a host share the pool of drives.Over-subscribing the I/O leads to performance problems that affect all guests running on the host.We recommend that you measure the usage of the I/O with the following Microsoft Performance Monitor (Perfmon) counters:

- Physical Disk > Avg. Disk Queue Length This value should be no greater than 2 per physical disk in your array.
- Physical Disk > % Idle time Perfect would be 100%. If % Idle time is dropping below 30, the disk is starting to become over used.
- Physical Disk > Data Transfers /sec This value is what hardware vendors refer to as Input Output per second (IOPs).

Measuring the disk counters from the VM can be fairly accurate with Performance Monitor (Perfmon) although some documentation from Microsoft advises against this measurement. The disk counters seem to be a good indication of what is happening on the I/O for VMware guests as well. You can also use the host I/O counters in Hyper-V, but they appear as the aggregate of all the guests running on the machine. A **Performance** tab is provided for monitoring the host and the guests with similar counters on VMware vSphere.

### Storage Area Networks (SANs)

Storage Area Networks (SANs) are more common in a medium to large company.SANs vary greatly in reliability, performance, and cost, and are beyond the scope of this document.SAN vendors commonly use the term *IOPs* (Input Output Per second) to describe the performance of the raw disks of their hardware.In a hardware sales process, customers want to know the following information:

- How many IOPs does my Customer Interaction Center server require?
- How many IOPs should my SQL Server be able to do?

Be careful using a vendor's claimed IOPs number for comparison purposes.Once you factor in Fibre Channel or iSCSI encapsulation, the virtualization layer, operating system, and application, it will be less than what is advertised with raw hardware.VMware does allow for a minimal reservation of IOPs per guest.

SANs offer much more flexibility and can be a good part of a disaster recovery plan.Depending on the vendor, there may be some excellent monitoring tools for making sure that the guests are not overwhelming the storage.Operations such as guest transfers, deployments, and cloning can potentially cause problems for other guests running and depending on the SAN.SANs can be more complicated than a local storage solution.

## **CPU resources and reservations**

A virtual CPU reservation or a binding is a good way to give an important virtual machine guest guaranteed CPU time when other guests on the machine are busy. A virtual machine reservation is still not as good as a real CPU; however, if the host is using more CPU than is available, even a guest with a reservation or high shares is not entirely isolated.

For PureConnect products, we recommend that you use a minimum of two virtual CPUs.For example, virus applications can update virus definitions on one thread at real-time priority that dominates the CPU.On single-core machines, this kind of update causes the server to become unresponsive to the job it is trying to perform. It's easy to create a VM with only one virtual CPU, but it's rare to see any physical server hardware with one core and no hyper-threading.

PureConnect software is designed to take advantage of symmetric multiprocessing. Subsystems can dynamically adapt and use the processors for executing threads simultaneously so making more virtual processors available to the guest helps performance.

Question	Answer
Does having more virtual processors increase scheduling latency in VMWare?	The scheduling latency is low on VMware with virtual processors.To determine this low latency, Genesys used the Time Stamp Counter (TSC) and the Multimedia Timer (MMT). We did a comparison on the samples at a 1-ms frequency with the reported clock speed of the virtual processors from the perspective of the guest. We measured to see the jitter in MMT compared to real time. Under VMware, the TSC times almost match the exact MM timer intervals (measured from edge to edge, but not necessarily consecutive edges). We did extensive testing with such measurements, since we have also investigated the platform for handling RTP streaming. At the application level, the extra virtual CPUs give processes more threads to work with and determine how the thread pools are dynamically created.
Is a reservation handled the same way on Hyper-V as in VMware?	No, the vendors have different approaches to reservations.In some cases, we ask you to reserve the core CPU MHz you are using.If the CIC server CPU is not available when it is required, you will miss calls.
Do Hyper-V and VMware	VMware does not count hyper-threaded (HT) cores in the reservation pool.Hyper-V does count hyper-threaded cores.When setting reservations, you cannot run as many virtual machine guests on a VMware host as you can on the same hardware with Hyper-V.
use cores the same way?	For example: Let's say our host has this specification: E5620 @ 2.40 GHz with two physical sockets with four physical cores each (eight physical cores), with hyper-threading resulting in 16 logical CPUs.
	In this case, VMware only allows reservation of the physical cores, after subtracting the system overhead of running the hypervisor itself. So, in VMware, there would be approximately 17,420 MHz available for guests after it allocates CPU resources to running the hypervisor.
	(2.40 GHzX8 physical cores) about 1780-MHz hypervisor overhead = 17,420 MHz
	Hyper-V would make 38,400 Mhz available to guests with 100% reservations of all the virtual CPUs.
	2.40 GHzX16 logical CPUs = 38,400 MHz

# **Network adapters**

With the simplest virtualization configurations, the host and guests may share a common NIC or even a teamed NIC.Shared NICs work well for small test environments but are not recommended for large production use.We have experienced excellent performance using a dedicated guest NIC with VMware when running network intensive operations.For Hyper-V, lab tests revealed a small performance gain of lower %DPC time.

#### Multiple NICs

Hyper-V NIC configuration on HP servers

Virtual network adapter types

### **Multiple NICs**

PureConnect supports the use of multiple NICs, even in a virtual machine. However, using multiple NICs in a virtual machine greatly increases complexity. Consider the following factors to determine if you require multiple NICs in a virtual machine:

	Legacy PureConnect Licensing uses a host ID that is a combination of CPUID and MAC address to make the license unique to the machine. Changing NIC configurations that result in changes to the MAC address after applying a license requires that you acquire a new license and apply it. Starting in PureConnect 2020 R2, virtual cloud enforcement allows licensing support for virtual cloud environments that eliminates the need for a host ID unique to the machine. This makes deploying PureConnect on VM's in configurations where the MAC address of the network adapter is likely to change more feasible and user friendly. However, legacy licensing remains an option if you prefer. For more information about licensing, see <u>PureConnect Licensing Technical Reference</u> . Important! When creating a virtual machine for a CIC server and using legacy licensing, you must set a static MAC address
	value for the CIC server guest.PureConnect Licensing is based on a combination of the CPUID and the MAC address. For more information, see <u>Hosts with mismatched CPUs, MAC addresses, and licensing</u> .
Switchover	While not required, you can use a single NIC for data synchronization and status monitoring.
	If you use VLANs, you may want to dedicate separate NICs for different VLANs. This decision should include consideration of the bandwidth of your NICs, subnets, and protocols.
	For large and frequently-changing databases, a separate, dedicated NIC for only backups can increase speed and not impact the bandwidth available on other NICs for communications and other data operations.

## Hyper-V NIC configuration on HP servers

If you don't have a good system in place, understanding how physical NICs map to the logical NICs can be confusing. On the physical host server, the ports are numbered 1-4 per four-port adapter. The problem is that Windows does not see the ports in this order and, at this point, it has nothing to do with Hyper-V. If you plug a cable into port 1, Windows may report it as Local Area Connection 3.As you plug in each cable, notice which adapter becomes live and rename it to something that makes sense to you. The following image is an example for teamed NICs:

Control Pan	el • Network and In	ternet 🔹 Network Connections 👻 🔹 🔹 Search	Network Connecti	ions
rganize 🔻 Disable this net	work device Diagn	ose this connection $\ \ \ \ \ \ \ \ \ \ \ \ \ \ \ \ \ \ \$		= - 🔟 🔞
lame 🔻	Status	Device Name	Connectivity	Network Category
📱 TTS Guest NIC	cust10.com	HP NC375T PCI Express Quad Port Gigabit Server Adapter #2	Internet access	Domain network
Render Guest NIC	cust10.com	HP NC375T PCI Express Quad Port Gigabit Server Adapter	Internet access	Domain network
RCS Guest Team	cust10.com	HP Network Team #3	Internet access	Domain network
RCS Guest 2 NIC	Enabled	HP NC375T PCI Express Quad Port Gigabit Server Adapter #4		
RCS Guest 1 NIC	Enabled	HP NC375T PCI Express Quad Port Gigabit Server Adapter #3		
🏺 OSSM Guest Team	cust10.com	HP Network Team #2	Internet access	Domain network
🖣 OSSM Guest 2 NIC	Enabled	HP NC382i DP Multifunction Gigabit Server Adapter #48		
OSSM Guest 1 NIC	Enabled	HP NC382i DP Multifunction Gigabit Server Adapter #47		
HYPER-V Host Team	cust10.com	HP Network Team #1	Internet access	Domain network
HYPER-V Host 2 NIC	Enabled	HP NC382i DP Multifunction Gigabit Server Adapter #53		
HYPER-V Host 1 NIC	Enabled	HP NC382i DP Multifunction Gigabit Server Adapter #49		

Without naming these connections as you connect ports, all of the NICs become Local Area Connection and an arbitrary number.

Important!

Do not enable the **Allow management operating system to share this network adapter** check box. Use a dedicated Management NIC that is not shared with your production guest NICs.

### Virtual network adapter types

Most hypervisors offer the following methods for defining network adapters for a virtual machine guest operating system: *emulated* and *paravirtualized/synthetic*.

#### Emulated

With an emulated network adapter, a hypervisor presents the definition of a legacy, real-world, PCI-based, network interface to the operating system of a guest virtual machine.Emulating an older network adapter, such as a basic 1Gb Intel NIC 82545E, helps ensure that the operating system has native device drivers that are compatible.Emulated network adapters work in nearly all situations and require no additional software.

Because a device driver is required for the emulated network adapter, the operating system of the guest virtual machine uses more CPU resources to process all network traffic.On a host with multiple guest virtual machines, those CPU resources are consumed more extensively.

It is important for you to understand that emulated virtual network adapters result in higher CPU resource utilization than network adapter drivers on a non-virtualized installation. For some PureConnect products that use significant CPU resources in normal operation, this increase in CPU utilization can result in errors and issues as CPU resources are consumed and exhausted.

### Paravirtualized (VMWare)/Synthetic (Microsoft Hyper-V)

Paravirtualized or synthetic network adapters are a more-recent network solution for virtualization. For paravirtualized/synthetic network adapters, the hypervisor presents an abstraction of a network adapter as a generic PCI device to the operating system of the guest operating system.

The hypervisor provides software for installation on the operating system of the guest virtual machine. The software enables the operating system to use the abstraction as a network interface.

Generally, paravirtualized/synthetic network adapters are presented by the hypervisor to the operating system of the guest virtual machine as a 10Gb network interface. Because there is no specific device driver, the operating system of the guest virtual machine uses fewer CPU resources to process network traffic.

#### Recommendation

In general, we recommend that you use paravirtualized/synthetic virtual network adapters in virtual environments for PureConnect and its subsystems.

# **Memory allocation**

Dynamic memory allocation and static memory assignments are possible for virtualized servers and clients. No PureConnect product dynamically extends to consume as much memory as it can get. Likewise, no PureConnect product installation program fails to install based on minimal memory requirements. Overall, it is best to give PureConnect products a static memory assignment with a 2 GB minimum for a server. There is valid argument that dynamic memory is more for client OS virtualization and that critical servers use reservations. There is always a risk that the memory needed will not be available without a minimal reservation of some type.

# Hardware recommendations for a host

The following is a hardware recommendation for a virtualization platform host, running PureConnect software as a guest.

The hardware that we recommend for a host is greater than the minimum hardware requirements provided by the virtualization platform vendor to run the virtualization platform. These recommendations are based on extensive lab tests and experience with the PureConnect software. Consult your virtualization platform vendor for assistance in determining appropriate hardware specifications for your environment.

Recommendation
64-bit x86 CPUs with Intel VT or AMD-V technology enabled.Hardware Data Execution Prevention (DEP), specifically Intel XD bit (execute disable bit), or AMD NX bit (no execute bit), must be available and enabled.
Caution!
The number of CPU cores that you must assign to the hypervisor host to provide adequate processing for the guest virtual machines varies depending on many factors, such as hypervisor software, hardware specifications, the number of active guest VMs, the processing load of the guest VMs, the amount of network traffic, the need for immediate processing of communications, and others.
Minimum Processor Speed: 2.0Ghz or faster in Intel Nehalem class or Intel Xeon 5400, 7100/7300 or 7200/7400 @ 2.5Ghz or greater
Recommended: Intel Nehalem 2.40 GHz or greater
Examples: E5620 2.40Ghz, X5677 3.47GHz
Minimum 8 GB RAM for the host.
Minimum 3 GB for each CIC guest unless otherwise specified in <u>Supported for virtualization (Hyper-V and VMware)</u> .
<ul> <li>120 GB or greater for the host partition.</li> <li>300 GB of Fixed or Thick Provisioned storage space for each CIC guest. This storage space is required for CIC tracing and debugging dump files.</li> </ul>
Modern adapters have a speed of 1Gb/s or higher and support RSS and VMQ.
Notes:
Depending on the number of guests and network transmissions, 1Gb/s may not be sufficient.
If you are using Windows Server 2012 R2 Hyper-V, we recommend that you enable the Receive Side Scaling (RSS) feature on your virtual NICs so that Hyper-V uses its vRSS feature to spread the processing of network activity across the multiple virtual CPU cores that are assigned to the virtual machine.

# **Characteristics of PureConnect products**

PureConnect products are designed to work together, but they do not all have the same resource needs or characteristics. Some PureConnect products have higher CPU needs and some need more networking resources. The following tables provide insights into key virtualization resources that are critical for successful deployments.

### Supported for virtualization (Hyper-V and VMware)

More stars indicate the intensity of the operation (Four stars = high intensity).

Application	CPU	1/0	Memory	Network	Notes
Customer Interaction Center server	** **	** **	** **	** **	For more information, see <u>Sizing and performance of a</u> <u>virtual CIC server guest VM</u> .
Interaction SIP Proxy	**	*	*	** **	<ul> <li>Up to 30 CPS (calls per second)</li> <li>2 virtual processors minimum</li> <li>2 GB RAM minimum</li> <li>300 GB hard drive minimum[1]</li> <li>Dedicated NIC recommended</li> </ul>
CIC Database SQL Server	**	** **	** **	*	<ul> <li>4 virtual processors</li> <li>10 GB of RAM or more</li> <li>8 CPS is around 250 IOPs with recording and reporting</li> </ul>
Interaction Recorder Remote Content Service	*	**	*	** **	<ul> <li>2 virtual processors</li> <li>2 GB RAM minimum</li> <li>300 GB hard drive minimum[1]</li> </ul>
Off-server Session Manager (OSSM)	** **	**	**	** **	<ul> <li>4 virtual processors</li> <li>4 GB RAM</li> <li>4 cores</li> <li>300 GB hard drive minimum[1]</li> <li>Note:         <ul> <li>A virtual OSSM with four virtual CPU cores supports a maximum of 500 sessions</li> </ul> </li> </ul>
WebServices	**	*	**	**	<ul> <li>4 virtual processors</li> <li>4 GB RAM</li> <li>Up to 500 chats</li> <li>300 GB hard drive minimum[1]</li> </ul>
Voice XML	**	*	**	**	<ul> <li>2 virtual processors</li> <li>2 GB RAM</li> <li>300 GB hard drive minimum[1]</li> <li>Suitable for most deployments</li> </ul>
Web Interaction Administrator	*	*	*	*	<ul><li> 2 virtual processors</li><li> 2 GB RAM</li></ul>
Status Aggregator	**	**	**	**	<ul> <li>4 virtual processors</li> <li>4 GB RAM</li> <li>300 GB hard drive minimum[1]</li> </ul>
RTMServer	**	*	*	**	<ul> <li>4 virtual processors</li> <li>4 GB RAM</li> <li>300 GB hard drive minimum[1]</li> </ul>

Render Server	**	**	**	**	<ul> <li>4 virtual processors</li> <li>2 GB RAM</li> <li>300 GB hard drive minimum[1]</li> </ul>
Interaction Dialer CCS	**	**	*	**	<ul> <li>2 virtual processors</li> <li>4 GB RAM</li> <li>300 GB hard drive minimum[1]</li> <li>Suitable for most deployments</li> </ul>
Scheduled Reports Server	*	*	*	*	<ul> <li>2 virtual processors</li> <li>2 GB RAM</li> <li>300 GB hard drive minimum[1]</li> <li>Suitable for most deployments</li> </ul>

[1] For sites that may require increased tracing for troubleshooting purposes, it is highly possible that more than the minimum disk requirements will be needed. In some cases where increased tracing was performed, 600 GB was the increased disk size. Your individual requirements and results may vary.

### Supported on VMware only

More stars indicate the intensity of the operation (Four stars = high intensity).

			Memory	Network	Notes
ASR Server Nuance Recognizer	***	<b>*</b>	***	***	
TTS Server Nuance Vocalizer	****	**	***	***	

Note:

Genesys does not provide support or recommendations regarding the virtualization of third-party products.Consult the manufacturer-supplied documentation for each third-party product that you want to virtualize and integrate into the PureConnect environment.Genesys is not responsible for the configuration and performance of virtualized third-party products that you want to integrate into a PureConnect environment.

### Products not supported for virtualization

More stars indicate the intensity of the operation (Four stars = high intensity).

Application	CPU	I/0	Me m ory	Ne tw or k	Notes
Interaction Media Server	* * *	*	*	* * *	Important! You are allowed to virtualize Interaction Media Server for non-PureConnect Cloud environments but Genesys does not provide support for this specific usage. For sizing and configuration, see <u>Virtualizing Interaction Media Server in a production</u> <u>environment</u> . Starting in PureConnect 2020 R2, Genesys supports virtualized media servers when the virtual cloud license is present. Virtual cloud enforcement allows licensing support for virtual cloud environments that eliminates the need for a host ID unique to the machine. This makes deploying PureConnect on VM's in configurations where the MAC address of the network adapter is likely to change more feasible and user friendly. However, legacy licensing remains an option if you prefer. For more information about licensing, see <u>PureConnect Licensing</u> <u>Technical Reference</u> .
IR Extreme Query Server	*	* *	* * * *	* *	This application is built for performance.
Loquendo ASR	* * *	*	*	* *	Highly sensitive to latency

### **Client application virtualization**

You can virtualize PureConnect client applications, such as IC Business Manager and Interaction Desktop through desktop virtualization software, such as Citrix XenApp and VMWare Horizon. For more information about supported desktop virtualization solutions, see <a href="http://testlab.genesys.com/ProductsPage.aspx?ProductType=27">http://testlab.genesys.com/ProductsPage.aspx?ProductType=27</a>.

# Virtualizing Interaction Media Server in a production environment

Interaction Media Server processes communications in real-time as opposed to other systems that can perform data operations with minor, acceptable delays in processing. It is important to have a good understanding of the limitations and expectations that come from virtualizing Interaction Media Server. Please read this entire section carefully before proceeding to install Interaction Media Server on a virtual machine.

Genesys supports Interaction Media Server installed on a virtual machine when the following criteria are met:

- 1. Minimum hardware and software recommendations for the host
- 2. Minimum virtual hardware and software recommendations for the guest
- 3. Maximum specified call volume for the guest specified in this document isn't exceeded
- 4. Required configuration for Interaction Media Server and CIC

### **Expectations for virtualized Interaction Media Server**

Virtualization of Interaction Media Server results in vastly-reduced performance and capacities as compared to installing and using Interaction Media Server on a host without a hypervisor.

For Interaction Media Server, media processing capacity is rated as points-per-media-engine (ppme). A media engine is a thread that runs on a CPU core that processes media, including audio, recording, speech analytics, transcription, transcoding, call analysis, and other features and operations. Typically, each CPU core available to the machine is equivalent to one media engine.

For example, a recorded audio interaction using the TrueSpeech codec for both endpoints without any other features costs 1 point. When installed as the only software on a Windows Server operating system that is not virtualized, Interaction Media Server achieves 40 ppme. In tests we conducted, Interaction Media Server - when run as a virtual machine (VM) guest in a specific configuration with static reservations - can achieve, at most, 32 ppme.

#### Important!

Testing has shown using Analyzer presents a significant and unpractical performance degradation when running on a virtualized installation of Interaction Media Server. Therefore, Genesys does not provide technical support for a virtualized installation of Interaction Media Server that uses Analyzer.

When sizing a virtual machine guest to run Interaction Media Server that records both endpoints of an interaction with the TrueSpeech codec and does not run any additional features, use the following formula:

32 x Number of media engines = Maximum call volume the guest can support

#### Important!

VMWare vSphere does not allow usage of hyper-threaded CPU cores in virtual machines. As a result, a hypervisor host with two processor sockets at eight CPU cores per socket has 16 physical cores available under VMWare vSphere as opposed to 32 physical and hyper-threaded cores when used as a server running Hyper-V or without a hypervisor.

As Interaction Media Server requires 100% vCPU reservation with high shares, you cannot assign all host CPUs to VM guests. The hypervisor host requires some CPU processing resources and reserves them.

One final consideration is that of the additional costs to achieve media processing capacities in a virtual environment. Because of the limitations of the hypervisor host and VM guest performance, you must purchase approximately three times the number of hardware servers for a virtual environment to match the media processing performance of a single, non-hypervisor installation of Interaction Media Server. Additionally, you would then have to purchase several more Interaction Media Server Software-Only licenses. For example, on a server with an Intel dual-socket E5-2690 running at 2.9 GHz, you have a total of 32 CPU cores (including hyper-threaded cores). You can install Interaction Media Server with a single Software-Only license on that server and achieve approximately 1280 points of media processing. To achieve a similar level of media processing power in a virtual environment with the same hardware specifications would require three additional hardware servers and nine additional Interaction Media Server Software-Only licenses.

### Host recommendations for an Interaction Media Server virtual machine

Requirement area	Specifications
Virtualization software	<ul> <li>VMWare vSphere 5.1 or higher</li> <li>VMWare vSphere ESXi 6.X</li> <li>Microsoft Hyper-V on Windows Server 2016</li> <li>Microsoft Hyper-V on Windows Server 2019</li> </ul>
Networking	<ul> <li>NIC - Two or more network interface cards with a bandwidth rating of 1Gb/s or higher.</li> <li>NIC configuration - We recommend teaming NICs in a Fault Tolerance configuration with failover capabilities (two or more NICs available for communication but only one NIC is active at any given time) Important! Do not use a load balancing NIC teaming configuration with an Interaction Media Server guest VM. You must use reservations (vSphere) or a combination of weight-based and minimum bandwidth rules (Hyper-V) to ensure that the Interaction Media Server VM guest communications are not delayed or interrupted by other guests or the host. </li> <li>Virtual Network Switch - The Virtual Network Switch must be dedicated to the Interaction Media Server guest VM.</li> <li>RSS/vRSS If available, you must enable Receive Side Scaling (RSS) on the physical NICs and its virtual counterparts (vRSS) to ensure that bandwidth usage is distributed among multiple network interfaces.</li></ul>
Central Processing Unit (CPU)	<ul> <li>Intel Xeon Gold 6138 or better</li> <li>A speed rating of 2.0 GHz or better</li> <li>Important!</li> <li>The host CPU load must not exceed 60% utilization. Failure to keep the host CPU load under 60% can result in problems, such as call audio issues or unanswered calls. Consult the documentation of your hypervisor for methods of determining CPU usage.</li> </ul>
RAM	The host should have enough RAM to meet the minimum requirements for the Interaction Media Server guest machines as well as to support the host's operating system.
Virtual drive source	Reservation with High Shares A reservation of data storage resources does not protect the Interaction Media Server guest VM from interference by other guests. An oversubscribed host can cause poor performance of the Interaction Media Server guest VM and can result in the inability to answer calls.
Clock synchronization	Interaction Media Server is sensitive to time variations in the system clock and inserts silence into audio paths and recordings when the synchronization becomes off. It is imperative that the guest's clock is always synchronized accurately to the host's clock and that the host has a reliable and accurate clock source. For VMWare vSphere, we recommend configuring the Windows Server guest clock source (w32time) through the information contained at the following website: <u>http://kb.vmware.com/selfservice/microsites/search.do?language=en_US&amp;cmd=displayKC&amp;externalId=1318</u> For Microsoft Hyper-V, we recommend using the time synchronization integration service built into Hyper-V to synchronize the guest's time to the host's time.

## Virtual machine requirements for Interaction Media Server

Requirement area	Specifications
Guest operating system	Microsoft Windows Server 2016 Microsoft Windows Server 2019 Azure VMs tested using Windows 2016 Data Center
Virtual machine vCPUs	Maximum of 8 cores assigned to each Interaction Media Server guest. If more than 8 cores are needed to achieve the target call volume, create more virtual machines instead of adding more vCPU's to the guest. Important! Interaction Media Server requires 100% CPU reservation in the guest VM.
Networking	<ul> <li>Network - The Interaction Media Server guest VM requires a fully-dedicated network.</li> <li>Network Interface Card (NIC) - The Interaction Media Server guest VM requires a fully-dedicated physical network interface.</li> <li>Virtual Network Switch - The Interaction Media Server guest VM requires a dedicated Virtual Network Switch.</li> <li>RSS/vRSS - Use RSS/vRSS to distribute network communications over multiple network interfaces.</li> <li>For Azure deployments, use Accelerated Networking feature on any Media Server VM. Accelerated networking enables single root I/O virtualization (SR-IOV) to a VM, greatly improving its networking performance. This high-performance path bypasses the host from the datapath, reducing latency, jitter, and CPU utilization, for use with the most demanding network workloads on supported VM types.</li> <li>Important!</li> <li>Network traffic must not delay the transmission and receipt of RTP packets or you may experience audio issues.</li> </ul>
Virtual RAM	Minimum of 4GB Azure Media Servers tested using 14GB RAM
Bandwidth usage	The Network Sent utilization of the Interaction Media Server guest VM must not exceed 120 Mbps. Consult the documentation of your hypervisor for methods of determining bandwidth usage.
Scaling VM's	It is recommended to scale out by adding more virtual machines.
Guest antivirus	Note: See <u>http://testlab.genesys.com</u> for the latest information on approved antivirus products for Interaction Media Server.

## Required Interaction Media Server/CIC server configuration

Requirement area	Specifications
Codec (for recorded calls)	TrueSpeech
CPU mask	Ensure that Interaction Media Server is configured to use all vCPUs assigned to the guest VM. Use the <b>Media Engine CPU Mask</b> control in the <b>Config-Parameters</b> section of the Interaction Media Server web interface.
Process Priority Class	Set this parameter to <b>Real Time</b> .

### Testing results of an Interaction Media Server guest in Hyper-V

Model	HPE ProLiant DL380 Gen10
CPU	2 x Hyperthreaded 20 core Intel Xeon Gold 6138 @ 2.00 GHz (40 physical cores, 40 logical cores, 80 cores total)
RAM	512GB 2RX4 PC4-2666V-R Smart Memory
Storage Controller	HPE Smart Array P408i-a SR
Storage Configuration	System populated with 24 x 600GB 10K SAS HDD (HP Model EG000600JWJNH) System Drive - 2 drives in RAID 1 (600GB total) Hyper-V Drive (contains VM's and VHDs) - 22 drives in RAID 10 (6TB total)
NIC	HPE Ethernet 1Gb 4-port 331i Adapter
Network Configuration	1 gigabit interface dedicated to host management; 1 gigabit interface dedicated to the virtual switch for the VM
Operating System	Windows Server 2019 Datacenter 1809 (OS build 17763.737)

Our test host had the following specifications:

We used the following specifications for our virtual machine guest and ensured all required Media Server and CIC configuration had been set as required:

vCPU	8 CPU's with 100% virtual machine reserve (each CPU represents a media engine)
RAM	4GB
VM Generation	2.0
Storage Configuration	300GB fixed size VHDX
Network Configuration	Single interface dedicated from the host, RSS/vRSS enabled
Operation System	Windows Server 2019 Standard 1809 (OS build 17763.737)
Enabled Integration Services	<ul> <li>Operating system shutdown</li> <li>Time synchronization</li> <li>Data Exchange</li> <li>Heartbeat</li> <li>Backup</li> </ul>

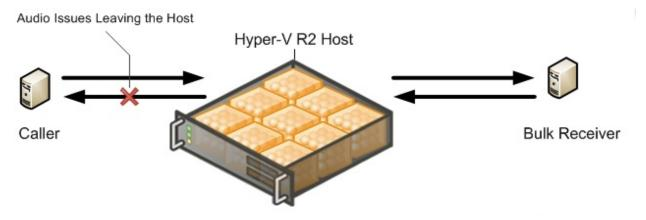
Since a virtualized Media Server is capable at best of 32 points-per-media-engine (PPME) with 100% recording, our test machine has the maximum potential call volume of 256 calls (32 PPME x 8 media engines). We ran our test environment at a steady state value of 250 calls with 100% recording for 5000 calls and used an in-house audio scoring program to score all 5000 recordings. Only one recording contained any silence events. The following table shows metrics that we captured during this test:

Average Media Engine Load	Media Server Process Average Percent CPU Time	Server Average Percent Processor Time	Network Utilization
37%	258%	37%	Total – 11.02 MB/s Receive – 5.38 MB/s
			Send - 5.64 MB/s

These results are specific to our testing setup and are meant to be informational. The results are not typical.

Another potential problem with virtualization on Hyper-V is the inability of the host to provide a stable and reliable network layer to the guest. RTP packets that carry audio and voice over IP networks are extremely sensitive to latency. Advanced mechanisms in the Interaction Media Server can compensate for some loss and delay, but it has limits to the improvements that it makes.

When an Interaction Media Server records calls, it temporarily stores recordings locally before moving them to an Interaction Recorder Remote Content Service (RCS) system or Interaction Recorder. The following image displays how jitter was introduced when Interaction Media Server transmits compressed RTP recordings. In lab tests, the network layer starts to fail when RTP approaches the 120 Mbps level. Dedicated NICs do not help to alleviate this problem on Hyper-V hosts.



The following image indicates that the sent (transmit) "leg" is usually the first to have quality problems. This problem is a result of the variability of the data transfer of recordings with RTP streams from Interaction Media Server to another network storage location. The receive (sent) "leg" only has RTP steams coming into Interaction Media Server, but the problem will occur after a longer period of time. For this reason, it is important to evaluate both sides of the RTP steaming channels.

54 10451 19.96 0.37 1.18 81.60 [Ok] 55 10452 20.02 0.35 1.16 81.60 [Ok] 57 10454 19.06 0.42 1.17 81.60 [Ok] 58 10455 20.93 0.45 0.24 80.00 [Ok] 59 10456 19.18 0.47 1.06 81.60 [Ok] 60 10457 57.71 3.30 44.66 76.80 [Ok] 61 10458 12.84 3.54 97.49 78.40 [Ok] 62 10459 8.86 4.02 96.35 80.00 [Ok] 64 10451 9.79 4.63 8.34 80.00 [Ok] 65 10462 10.77 4.92 0.90 80.00 [Ok] 66 10463 20.77 4.92 0.90 80.00 [Ok] 66 10463 20.77 4.92 0.90 80.00 [Ok] 66 10451 8.09 4.17 1.14 81.60 [Ok] 68 10465 18.09 4.17 1.14 81.60 [Ok] 69 10465 19.97 3.91 1.17 81.60 [Ok] 69 10465 19.92 3.67 1.25 81.60 [Ok] 70 10467 19.92 3.67 1.25 81.60 [Ok] 70 104670 19.92 3.67 1.25 81.60 [Ok] 70 10470 19.92 1.25 81 1.25 81.70 [Ok] 70 10470 19.92 1.25 81.70 [Ok] 70 104	Wiresh	1							
adaet      Sequence	orward I	Direction	Reversed Direction						
32         104920         20.00         U.39         1.10         Column         Column           55         10452         20.02         0.35         1.16         81.60         [Ck]           55         10452         20.03         0.38         0.23         80.00         [Ck]           56         10453         20.03         0.38         0.23         80.00         [Ck]           57         10454         19.06         0.42         1.17         81.60         [Ck]           58         10455         20.93         0.45         0.24         80.00         [Ck]           59         10456         19.18         0.47         1.06         [Ck]         1.01         1.02           50         10452         12.24         3.54         -37.49         78.40         [Ck]         1.02           51         10452         10.77         4.65         0.83         0.00         [Ck]         1.01         1.01         1.02         1.02         1.01         1.01         1.02         1.02         1.02         1.02         1.02         1.02         1.02         1.02         1.02         1.02         1.02         1.02         1.02         1.02		1.		1					
55       10452       20.02       0.35       1.16       81.60       [Ok]         56       10453       20.93       0.38       0.23       80.00       [Ok]         58       10454       19.06       0.42       1.17       81.60       [Ok]         58       10455       20.93       0.45       0.24       80.00       [Ok]         59       10454       19.06       0.47       1.06       81.60       [Ok]         51       10455       12.24       3.54       77.49       [Ok]         52       10459       8.86       4.02       -26.33       78.40       [Ok]         55       10462       10.77       4.92       0.90       80.00       [Ok]         56       10462       10.77       4.92       0.90       80.00       [Ok]         66       10453       18.89       4.17       1.14       81.60       [Ok]         61       10457       19.92       3.67       0.04       80.00       [Ok]         62       10457       18.89       4.17       1.14       81.60       [Ok]         70       19.62       3.67       10.44       80.00       [Ok]	Packet				Skew(ms) 1.15				•
56       10453       20.93       0.38       0.23       80.00       [Ok]         57       10454       19.06       0.42       1.17       81.60       [Ok]         59       10455       20.93       0.45       0.24       80.00       [Ok]         59       10455       19.18       0.47       1.06       81.60       [Ok]         60       10457       65.71       3.30       -44.65       76.80       [Ok]         61       10458       1.244       3.54       -37.49       78.40       [Ok]         62       10459       8.66       4.02       -26.35       78.40       [Ok]         63       10460       12.20       4.25       -38.55       80.00       [Ok]         64       10451       19.77       4.63       3.37       0.04       80.00       [Ok]         65       10463       20.10       4.37       0.04       80.00       [Ok]       0.81         66       10453       18.89       4.17       1.14       81.60       [Ok]       0.81         69       10467       19.92       3.67       1.25       81.60       [Ok]       0.81         70	354	10451	19.96	0.37	1.18	81.60	[0]	k]	
57       10454       19.06       0.42       1.17       81.60       [Ok]         58       10455       20.93       0.45       0.24       80.00       [Ok]         60       10457       65.71       3.30       -44.66       76.80       [Ok]         61       10457       65.71       3.30       -44.66       76.80       [Ok]         62       10459       8.86       4.02       -26.35       78.40       [Ok]         63       10460       12.20       4.25       -18.55       80.00       [Ok]         64       10451       9.79       4.63       -8.34       80.00       [Ok]         65       10462       10.77       4.66       0.13       80.00       [Ok]         65       10463       20.77       4.66       0.13       80.00       [Ok]         66       10463       20.77       4.66       0.13       80.00       [Ok]         67       10464       20.10       4.37       0.04       80.00       [Ok]         70       10467       19.92       3.61       1.17       81.60       [Ok]         70       10467       19.92       3.61       1.25 <td>55</td> <td>10452</td> <td>20.02</td> <td>0.35</td> <td>1.16</td> <td>81.60</td> <td>[0]</td> <td>k]</td> <td></td>	55	10452	20.02	0.35	1.16	81.60	[0]	k]	
88       10455       20.93       0.45       0.24       80.00       [Ok]         99       10456       19.18       0.47       1.06       81.60       [Ok]         61       10457       65.71       3.30       -37.49       78.40       [Ok]         62       10459       8.86       4.02       -26.35       78.40       [Ok]         63       10460       12.20       4.25       18.55       80.00       [Ok]         64       10451       9.79       4.63       -8.34       80.00       [Ok]         65       10462       10.77       4.92       0.90       80.00       [Ok]         65       10453       20.77       4.66       0.13       80.00       [Ok]         66       10453       10.77       4.92       0.90       80.00       [Ok]         67       10464       20.10       4.37       0.04       80.00       [Ok]         68       10455       18.99       4.17       1.14       81.60       [Ok]         70       19.92       3.67       1.25       81.60       [Ok]         70       19.92       3.67       1.25       81.60       [Ok]	56	10453	20.93	0.38	0.23	80.00	[0]	k]	
59       10455       19.18       0.47       1.06       81.60       [Ok]         60       10457       65.71       3.30       -44.66       76.60       [Ok]         61       10458       12.84       3.54       -27.79       78.40       [Ok]         62       10459       8.86       4.02       -26.35       78.40       [Ok]         64       10461       9.79       4.63       -8.34       80.00       [Ok]         65       10462       10.77       4.92       0.90       80.00       [Ok]         65       10462       20.77       4.66       0.13       80.00       [Ok]         66       10453       20.77       4.66       0.13       80.00       [Ok]         66       10457       13.77       1.14       81.60       [Ok]         70       10467       19.92       3.67       1.17       81.60       [Ok]         70       10457       19.92       3.67       1.38       80.00       [Ok]         Max delta = 65       7.70 na ttpadettr. o.380       Max delta = 65       Max delta = 65       (Max delta = 64       1.466         70       Undef       1.92       3.67	57	10454	19.06	0.42	1.17	81.60	[0]	k]	
60 10457 65.71 3.30 44.66 76.80 [Ok] 61 10458 12.24 3.54 37.49 78.40 [Ok] 62 10459 8.86 4.02 -37.49 [Ok] 63 10460 12.20 4.25 -35.5 80.00 [Ok] 64 10461 9.79 4.63 8.34 80.00 [Ok] 65 10462 10.77 4.66 0.13 80.00 [Ok] 66 10463 20.77 4.66 0.13 80.00 [Ok] 66 10463 18.89 4.17 1.14 81.60 [Ok] 69 10465 18.89 4.17 1.14 81.60 [Ok] 70 10467 19.92 5.71 satpadeto 300 Max jiter = 6.57 ms tpadeto 494 [Ost RTP padets = 0 (0.00%) Sequence errors = 0 Duration 18.86 s (0 ms dock dift, corresponding to 5000 Hz (+0.00%) Save payload Save as CSV Befresh Jump to Graph Player Next non-Ok Core 500 M 4.43255 M 4.44255 PM 4.4555 PM 4.4555 PM 4.4255 PM 4.43255 PM 4.59255 PM	58	10455	20.93	0.45	0.24	80.00	[0]	k]	
51       10458       12.84       3.54       -37.49       78.40       [Ok]         52       10459       8.86       4.02       -26.35       78.40       [Ok]         53       10460       12.20       4.25       -88.55       80.00       [Ok]         54       10461       9.79       4.63       -8.34       80.00       [Ok]         55       10462       20.77       4.66       0.13       80.00       [Ok]         57       10464       20.10       4.37       0.04       80.00       [Ok]         51       10455       18.89       4.17       1.14       81.60       [Ok]         50       10466       19.97       3.91       1.17       81.60       [Ok]         70       10457       19.92       3.67       1.25       81.60       [Ok]         70       Davison 18.65       0.mo todd drift, corresponding to 80000 Hz	59	10456	19.18	0.47	1.06	81.60	[0]	k]	
52       10459       8.86       4.02       -26.35       78.40       Cok         53       10460       12.20       4.25       -18.55       80.00       Cok         54       10461       9.79       4.63       -8.34       80.00       Cok         55       10462       10.77       4.66       0.13       80.00       Cok         55       10464       20.17       4.66       0.13       80.00       Cok         56       10463       20.77       4.66       0.13       80.00       Cok         57       10464       20.10       4.37       0.04       80.00       Cok         59       10465       18.89       4.17       1.14       81.60       Cok         70       10467       19.92       3.91       1.17       81.60       Cok         70       10467       19.92       0.90       80.00       Cok       Max Stitz = 6.27ms. May Boates       90.000Mit (40.00%)       Sequence errors = 0         Duration 18.86 s (0 ms dock drift, corresponding to 8000 Hz (40.00%)       Sequence errors = 0       Duration 18.86 s (0 ms dock drift, corresponding to 8000 Hz (40.00%)       Sequence errors = 0         Save payload       Save as CSV       Beffesh<	60	10457	65.71	3.30	-44.66	76.80	[0]	k]	
53       10460       12.20       4.25       -18.55       80.00       [Ok]         54       10461       9.79       4.63       -8.34       80.00       [Ok]         55       10462       10.77       4.92       0.90       80.00       [Ok]         65       10463       20.77       4.66       0.13       80.00       [Ok]         67       10464       20.10       4.37       0.04       80.00       [Ok]         68       10465       18.99       4.17       1.14       81.60       [Ok]         70       10467       19.92       3.67       1.25       81.60       [Ok]         70       1047       19.92       3.67       1.25       81.60       [Ok]         70       10467       19.92       3.67       1.25       81.60       [Ok]         70       10467       19.92       3.67       1.25	51	10458	12.84	3.54	-37.49	78.40	[0]	k]	
54 10461 9.79 4.63 8.34 80.00 [Ok] 55 10462 10.77 4.92 0.90 80.00 [Ok] 56 10463 20.77 4.66 0.13 80.00 [Ok] 57 10464 20.10 4.37 0.04 80.00 [Ok] 58 10465 18.89 4.17 1.14 81.60 [Ok] 59 10466 19.97 3.91 1.17 81.60 [Ok] 70 10467 19.92 3.67 1.25 81.60 [Ok] Max detta = 55.72 ms at packet no. 500 Max detta = 55.72 ms at pack	52	10459	8.86	4.02	-26.35	78.40	[0]	k]	
55       10.462       10.77       4.92       0.90       80.00       [Ok]         66       10463       20.77       4.66       0.13       80.00       [Ok]         57       10464       20.10       4.37       0.04       80.00       [Ok]         58       10455       18.89       4.17       1.14       81.60       [Ok]         59       10464       19.97       3.91       1.17       81.60       [Ok]         70       10467       19.92       3.67       1.25       81.60       [Ok]         70       10467       19.92       3.67       1.25       81.60       [Ok]         Max delta = 55.77m.st packets = 0.00 ms. Max skew = 44.66 ms. Total RTP packets = 944       (cxpected 944) Lost RTP packets = 0 (0.00%)       Sequence errors = 0         Duration 18.85 (0 ms clock drift, corresponding to 8000 Hz (40.00%)       Sequence errors = 0       Core       Core       Core       Save as CSV       Befresh       Jump to       Graph       Player       Next non-Ok       Close         Last 2.631.072       Average       2.717.719       Meinum       1.495.55PM       4.49.55PM       4.49.55PM       4.49.55PM       4.51.55PM       4.51.55PM       4.52.55PM       4.52.55PM       4.5	53	10460	12.20	4.25	-18.55	80.00	[0]	k]	
56       10463       20.77       4.66       0.13       80.00       [CK]         57       10464       20.10       4.37       0.04       80.00       [CK]         58       10465       18.89       4.17       1.14       81.60       [CK]         59       10466       19.97       3.91       1.17       81.60       [CK]         70       10467       19.92       3.67       1.25       81.60       [CK]         Max delta = 65.72 ms at packets = 0 (0.00%)       Sequence errors = 0         Duration 18.86 s (0 ms dock drft, corresponding to 8000 Hz (+0.00%)         Save payload       Save as CSV       Befresh       Jump to       Graph       Player       Next non-Ok       Qose         Save as CSV       Befresh       Jump to       Graph       Player       Next non-Ok       Qose         Save as CSV       Befresh       Jump t	54	10461	9.79	4.63	-8.34	80.00	[0]	k]	
57       10464       20.10       4.37       0.04       80.00       [Ok]         58       10465       18.89       4.17       1.14       81.60       [Ok]         59       10466       19.97       3.91       1.17       81.60       [Ok]         70       10467       19.92       3.67       1.25       81.60       [Ok]         Max delta       65.72 ms at packet no. 360       Max siter = -4.66 ms.       Max siter = -9.41 (expected 944) Lost RTP packets = 0 (0.00%) Sequence errors = 0         Duration       18.86 s (0 ms dock drift, corresponding to 8000 Hz (+0.00%)       Sequence errors = 0         Save payload       Save as CSV       Befresh       Jump to       Graph       Player       Next non-Ok       Gose	55	10462	10.77	4.92	0.90	80.00	[0]	k]	
58       10465       18.89       4.17       1.14       81.60       [Ok]         59       10466       19.97       3.91       1.17       81.60       [Ok]         70       10467       19.92       3.67       1.25       81.60       [Ok]         Max delta = 65.27 ms. Mean pitter = 0.68 ms.       Maxsiew = 44.66 ms.       Total RTP packets = 944 (expected 944) Lost RTP packets = 0 (0.00%) Sequence errors = 0         Duration 18.86 s (0 ms dock drift, corresponding to 8000 Hz (+0.00%)       Save payload       Save as CSV       Befresh       Jump to       Graph       Player       Next non-Ok       Close         Save payload         Save as CSV       Befresh       Jump to       Graph       Player       Next non-Ok       Close         Close         Last: 2,651,072       4:46:55 PM       4:46:55 PM       4:46:55 PM       4:46:55 PM       4:46:55 PM       4:55:55 PM </td <td>66</td> <td>10463</td> <td>20.77</td> <td>4.66</td> <td>0.13</td> <td>80.00</td> <td>[0]</td> <td>k]</td> <td></td>	66	10463	20.77	4.66	0.13	80.00	[0]	k]	
59       10466       19.97       3.91       1.17       81.60       [Ok]         70       10467       19.92       3.67       1.25       81.60       [Ok]         Max deta = 65.72 ms.tpacket.no360       Max fitter = 6.27 ms.tpacket.no360       Max fitter = 6.27 ms.tpacket.no360       [Ok]         Max deta = 65.72 ms.tpacket.no360       Max fitter = 0.66 ms.       Max fitter = 0.66 ms.       [Ok]         Toration 18.86 s (0 ms clock drift, corresponding to 8000 Hz (+0.00%)       Sequence errors = 0       [Ouration 18.86 s (0 ms clock drift, corresponding to 8000 Hz (+0.00%)         Save payload       Save as CSV       Befresh       Jump to       Graph       Player       Next non-Ok       [Oase]         4.90 SS PM       4-49.55 PM       4-49.55 PM       4-49.55 PM       4-49.55 PM       4-50.55 PM	57	10464	20.10	4.37	0.04	80.00	[0]	k]	
70       10467       19.92       3.67       1.25       81.60       [Ok]         Max delta = 55.72 ms at packets no. 360       Max siter = 6.27 ms. Mean jitter = 0.68 ms.       Max siter = 6.27 ms. Mean jitter = 0.68 ms.         Max siter = 62.77 ms. Mean jitter = 0.68 ms.       Max siter = 62.77 ms. Mean jitter = 0.68 ms.       Max siter = 62.77 ms. Mean jitter = 0.68 ms.         Save payload       Save as CSV       Befresh       Jump to       Graph       Player       Next non-Ok       Gose         Save payload       Save as CSV       Befresh       Jump to       Graph       Player       Next non-Ok       Gose         Save payload       Save as CSV       Befresh       Jump to       Graph       Player       Next non-Ok       Gose         Save payload       Save as CSV       Befresh       Jump to       Graph       Player       Next non-Ok       Gose         Save payload       Save as CSV       Befresh       Jump to       Graph       Player       Next non-Ok       Gose         Save payload       Save as CSV       Befresh       Jump to       Graph       Player       Next non-Ok       Gose         Save payload       Save as CSV       Befresh       Jump to       Graph       Player       Next non-Ok	58	10465	18.89	4.17	1.14	81.60	[0]	k]	
Max delta = 65.72 ms at packet no. 360 Max jtter = 0.68 ms. Max stew = -4.46 ms. Tota RTP packets = 944 (expected 944) Lost RTP packets = 0 (0.00%) Sequence errors = 0 Duration 18.86 s (0 ms dock drift, corresponding to 8000 Hz (40.00%) Save payload Save as CSV <u>Befresh</u> <u>Jump to</u> <u>Graph</u> <u>Player</u> <u>Next non-Ok</u> <u>Qose</u> <b>Corresponding to 8000 Hz (40.00%)</b> Save payload <u>Save as CSV</u> <u>Befresh</u> <u>Jump to</u> <u>Graph</u> <u>Player</u> <u>Next non-Ok</u> <u>Qose</u> <b>Corresponding to 8000 Hz (40.00%)</b> <b>Save payload</b> <u>Save as CSV</u> <u>Befresh</u> <u>Jump to</u> <u>Graph</u> <u>Player</u> <u>Next non-Ok</u> <u>Qose</u> <b>Correspondence of the state </b>	59	10466	19.97	3.91	1.17	81.60	[0]	k]	
555 PM         4:43:55 PM         4:45:55 PM         4:45:255 PM <t< th=""><th></th><th></th><th></th><th></th><th></th><th></th><th></th><th></th><th></th></t<>									
-       -			Max jitter Max skew Total RTP	= 6.27 ms. Mean jitt = -44.66 ms. packets = 944 (exp	ter = 0.68 ms. pected 944) Lost			ors = 0	
2:55 PM 4:43:55 PM 4:44:55 PM 4:45:55 PM 4:46:55 PM 4:47:55 PM 4:48:55 PM 4:49:55 PM 4:50:55 PM 4:51:55 PM 4:52:55 PM 4 Last 2,631,072 Average 2,717,719 Minimum 1,495,737 Maximum 12,665,492 Duration w Color Scale Counter Instance Parent Object Computer	Save pa	syload	Max jitter Max skew Total RTP Duration	= 6.27 ms. Mean jitt = -44.66 ms. packets = 944 (exp 18.86 s (0 ms clock d	ter = 0.68 ms. pected 944) Lost rift, corresponding	to 8000 Hz (+0.00%	6)		Glose
w Color Scale Counter Instance Parent Object Computer	Save pa	syload	Max jitter Max skew Total RTP Duration	= 6.27 ms. Mean jitt = -44.66 ms. packets = 944 (exp 18.86 s (0 ms clock d	ter = 0.68 ms. pected 944) Lost rift, corresponding	to 8000 Hz (+0.00%	6)		
w Color Scale Counter Instance Parent Object Computer			Max jitter Max skew Total RTP Duration	= 6.27 ms. Mean jitt = -44.66 ms. packets = 944 (exp 18.86 s (0 ms clock d <u>R</u> efresh	ter = 0.68 ms. pected 944) Lost rift, corresponding Jump to	to 8000 Hz (+0.009	6) Player	Next non-Ok	
			Max jitter Max skew Total RTP Duration	= 6.27 ms. Mean jitt = -44.66 ms. packets = 944 (exp 18.86 s (0 ms clock d Refresh	ter = 0.68 ms. pected 944) Lost rift, corresponding 2ump to 5 PM 4:47:55 PM	to 8000 Hz (+0.009 Graph	6) Player	Next non-Ok	4:52:55 PM 4:
In Report of the		4:43:55 F	Max jitter Max skew Total RTP Duration Save as CSV	= 6.27 ms. Mean jitt = -44.66 ms. packets = 944 (exp 18.86 s (0 ms clock d Refresh	ter = 0.68 ms. pected 944) Lost rift, corresponding Jump to 5 PM 4:47:55 PM 2,717,719 M	to 8000 Hz (+0.009 Graph	6) Player 27777777 4:50:55 PM 4:50:55 PM	Next non-Ok	4:52:55 PM 4:

However, usage of virtual Receive Side Scaling (vRSS) in Hyper-V guests significantly improves network performance for an Interaction Media Server.

# Testing results of Interaction Media Server running natively on a Hyper-V host

We are often asked about the ability to run time-critical applications in parallel with a Microsoft Hyper-V host on a server. That is, can Interaction Media Server run on the Hyper-V host, not as a virtual machine, but installed and running on the host? The short answer is "don't do it."We strongly advise against using this configuration in any kind of environment.

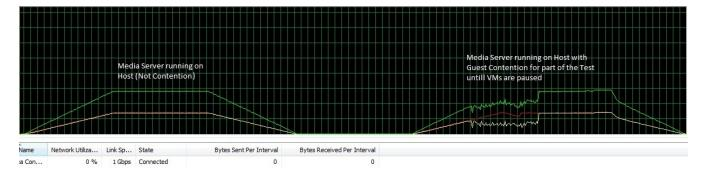
The goal of the testing was to run Interaction Media Server in the host partition and run a number of common CIC servers as VM guests.We wanted to see how the guests could affect the host and if it was something that could be supported.The objective was to give Interaction Media Server access to more than 4 virtual CPUs (the maximum allowed in Hyper-V at that time) and a real-clock source with minimal latency.

Hyper-V is a Type 1 hypervisor. It uses a host or parent partition and guest partitions that run though the hypervisor. It might be helpful to think of a Type 1 hypervisor as the kernel layer for a physical machine.

The test used three guest VMs at 95% CPU utilization with reservations.Windows allows you to reserve up to the amount of logical processors seen included with hyper-threading. A test of this configuration used Interaction Media Server handling 500 encrypted TrueSpeech recordings at a rate of 6 calls per second (cps) and 1000 ACD agents.

The test results indicate that no host reservation for parallel processes is possible.Guest VMs do cause problems for the host as to its ability to provide suitable CPU resources to parallel processes.In this test, obvious audio quality issues when using an IVR were present.Pausing the guest VMs immediately resolves the problem.

The following image displays the network performance graphs for audio streams on an Interaction Media Server host with no guest VM contention and an Interaction Media Server with contention from the guest VMs.



The guest VM contention causes Interaction Media Server to miss numerous RTP packets, which results in bad MOS scores and audio gaps in recordings.

Apparently the Hyper-V host operating system has no protection from the guests and may even be worse when sharing the hypervisor with guests that use reservations. The following webpage contains a diagram showing what the host is sharing. However, it also contains a statement that the host has direct access to the hardware:

http://msdn.microsoft.com/en-us/library/cc768520(v=bts.10).aspx

#### Important!

Genesys does not support any PureConnect products in the host partition of a Hyper-V server.

# Sizing and performance of a virtual CIC server guest VM

Sizing the Customer Interaction Center server Small implementation Medium implementation Large implementation Very large implementation Using Customer Interaction Center with Interaction Process Automation (IPA) Using Dialer-only or blended environments

### Sizing the Customer Interaction Center server

The following information is based on inbound contact center environments only. The small, medium, and very large virtual implementations have been evaluated in lab tests with satisfactory performance when using the following configurations and recommendations.

The following information is with regard to the virtual machine guest for the CIC server. Depending on other virtual machines running on the host, the host will require a hardware configuration to adequately satisfy its virtual machine needs. For more information, see <u>Hardware recommendations for a host</u>. Consult your virtualization platform vendor for assistance in determining appropriate hardware specifications for your environment.

#### **Small implementation**

For up to 300 ACD agents and 30 supervisors:

- Two virtual processors with 100% reservation highly recommended
- 4 GB RAM minimum
- 300 GB hard drive minimum[1]

[1] For sites that may require increased tracing for troubleshooting purposes, it is highly possible that more than the minimum disk requirement will be needed. In some cases where increased tracing was performed, 600 GB was the increased disk size. Your individual requirements and results may vary.

#### Note:

The small implementation requirements may not consistently provide a processing rate of 8 calls per second. The call rate depends on many variables in your virtualized environment and the specific tasks that the CIC server is processing.

#### Medium implementation

For 300 - 1000 ACD agents and 30 100 supervisors:

- Four virtual processors with 100% reservation highly recommended
- 6 GB RAM minimum
- 300 GB hard drive minimum [1]
- For VMware, a dedicated NIC is recommended

[1] For sites that may require increased tracing for troubleshooting purposes, it is highly possible that more than the minimum disk requirement will be needed. In some cases where increased tracing was performed, 600 GB was the increased disk size. Your individual requirements and results may vary.

### Large implementation

#### Important!

Much of the large-scale testing data and experience that we accumulated has been with physical hardware.

The following specifications are from our physical servers. We have no reason to believe that the hardware specifications for our physical servers would be lessened in a virtual environment. If anything, the virtual server requirements are greater than the physical hardware, due to the nature of any virtual environment.

For 1000 - 2500 ACD agents and 100 - 250 supervisors:

- Eight virtual processors with 100% reservation required
- 12 GB RAM minimum
- 300 GB hard drive minimum
- For VMware, a dedicated NIC is recommended

#### Very large implementation

For 7500 ACD agents and 750 supervisors:

- 32 virtual processors minimum with 100% reservation required
- 32 GB RAM minimum
- 300 GB hard drive minimum[2]
- For VMware, a dedicated NIC is recommended

[2]For sites that may require increased tracing for troubleshooting purposes, it is highly possible that more than the minimum disk requirement will be needed. In some cases where increased tracing was performed, 600 GB was the increased disk size. Your individual requirements and results may vary.

# Using Customer Interaction Center with Interaction Process Automation (IPA)

Interaction Process Automation (IPA) has higher memory requirements for the CIC server. Testing has shown that using a smallersized, relatively simple process (around six variables), with 0 - 50,000 processes in the system requires approximately 2 GB of additional memory in the CIC server supporting the contact center. For a similarly sized process, running up 50,000 - 100,000 processes, adding an addition 4 GB of memory is required.

For Customer Interaction Center 4.0 and later, changes were made to allow support for processes to use up to 4 GB of memory.Since IPA processes can remain on the system for weeks or months at a time, it is possible for ProcessAutomationServerU.exe to use up to 4 GB of memory.When creating an IPA process, we recommend that you use variable scope when creating variables.Process level variables are similar to global variables and they remain resident in memory for the life of the process.If a variable does not need to retain information for the life of the process, create variables with State, Tasks, or work item scopes.

It is important to note that the number of variables defined in a process affects the maximum number of active processes that can successfully run on a CIC server.

The following URL address provides information on Windows memory limits:

http://msdn.microsoft.com/en-us/library/windows/desktop/aa366778%28v=vs.85%29.aspx

### Using Dialer-only or blended environments

To date, our testing in a virtual environment has been with either inbound call center or inbound Dialer scenarios. We have not done extensive testing with the combination of the two scenarios. From a general application capacity standpoint, however, the outbound dialer call rate yields to inbound calls.

For Interaction Dialer (outbound), testing focused on the Central Campaign Server (CCS) as a virtual machine.

A stand-alone CCS has the following minimum configuration requirements:

- Two virtual processors with 100% reservation highly recommended
- 4 GB RAM minimum
- 300 GB hard drive minimum
- No more than 50 call per second (CPS) on average, with one outbound campaign, 10% connect rate, 2 million record call list, and 500 agents

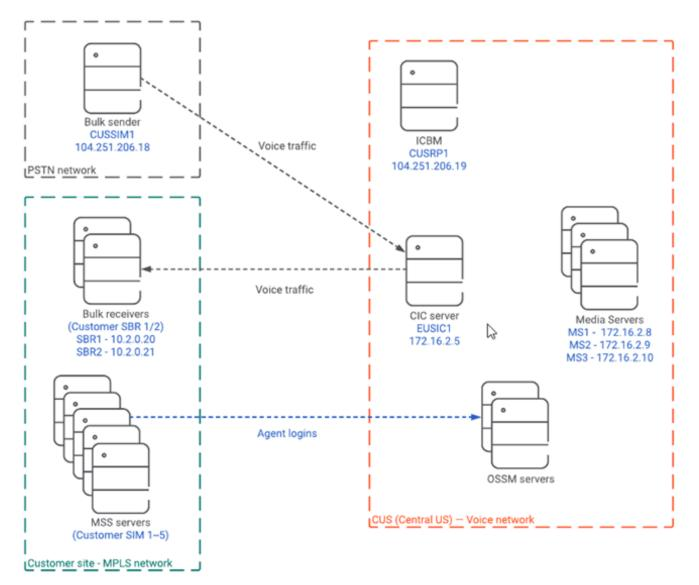
A CCS and database server combination has the following minimum requirements:

- Four virtual processors with 100% reservation highly recommended
- 12 GB RAM minimum
- 300 GB hard drive minimum for the CCS and database server application, plus appropriate hard drive space for the database.

For optimum database server performance and database size planning for the database, there are a number of Technical Reference documents available in the <u>Documentation Library</u> with specific guidelines. Database server documentation from vendors is also available at the websites for those vendors.

# Virtualizing PureConnect in Azure

We tested Media Server and CIC server in Azure with the following simulated single customer site:



Important: We did not use real MPLS and PSTN networks in this simulation. We simulated these networks inside of our Azure environment. Also, we did not use Session Border in this simulation.

Our PureConnect VMs had the following specifications:

Туре	Azure VM Size	Virtual CPUs	RAM	Operating System
CIC server	Standard_D4_v2	8	28 GB	Windows Server 2016
Media Server*	Standard_D3_v2	4	14 GB	Windows Server 2016
Off-server Session Manager (OSSM)	Standard_D3_v2	4	14 GB	Windows Server 2016

\*Follow recommendations in the <u>Virtualizing Interaction Media Server in a Production Environment</u> section for Media Server configuration.

The test consisted of the following scenario:

ACD Agents	Workgroups	Stations	Recording
2000	10 (200 agents/workgroup)	1500	100 percent

We used Interaction SIP Bulk Caller to:

• Simulate customer calls coming from the PSTN.

- Receive the calls.
- Simulate agent voice traffic from the customer site.

We simulated the MPLS network by using two different subnets and did not consider latency. It is important to note that in the real world latency would be a factor in call quality.

The <u>Virtualizing Interaction Media Server in a Production Environment</u> section recommends keeping call volume at a maximum of 32 Point-Per-Media-Engine (PPME). We used this recommendation to test this environment with call lengths between two and five minutes and monitored metrics such as server load, audio quality, and packet loss. We found all metrics remained within acceptable limits.

# Input/output operations per second (IOPs)

*IOPs* is a storage device industry term that refers to the number of input/output operations per second on a storage device.IOP is a measure of how fast a system can accept or produce a given dataset or file. Hardware vendors use this term in their hardware specifications. Most PureConnect customers want to know "how many IOPs is the CIC server?" or "How does CIC affect the database server, in IOPs?" or "Does my hardware have enough IOPs?" Be careful comparing anything with a vendor's claimed IOPs number. Once you factor in fibre or iSCSI, virtualization, operating system, and application, disk IOPs are not going to equal the advertised values of bare hardware.

IOPs can also be an indication of workload generated by an application, like a CIC server or database server. Looking at IOPs from this point of view, one can make an assessment of the IOPs workload that the CIC server brings to an environment.

The application workload is an artifact of several things including file access and file access frequency, how an application uses cache versus disk reads and writes, the overall type of processing, and so on. The CIC server is a data intensive application. The storage system must be fast enough to keep the CIC server from waiting and delaying processing. Since the CIC server is event driven and data intensive, a high IOPs requirement met with a slow storage system will result in potentially substandard and inconsistent application performance.

In Windows Performance Monitor (Perfmon), the counter **PhysicalDisk>Disk Transfer/sec** is what the Testing department studies to learn about the disk load that the CIC server is putting on the database server.

We have collected some Performance Monitor (Perfmon) data from SQL Server, during some high-load tests:

CIC scenario

- 4000 contact center users and 400 supervisors on CIC server
- 20 workgroups
- Workgroup membership: One workgroup membership per user; 200 users per workgroup
- Approximately 3-4min call duration
- 20CPS, with recordings
- Alerts were configured for supervisors and clients

The data was gathered during a test run over 14 hrs.

Perfmon Counter for the Datastore drive	Avg	Max
PhysicalDisk>Disk Transfers/sec	507	28,767
PhysicalDisk>Disk Reads/sec	71	3,320
PhysicalDisk>Disk Writes/sec	436	28,740

Pay attention to the **Maximum** values but consider them differently from the **Average** values. For example, a database query that is run during the test would make the **Disk Read/sec Maximum** higher than if the additional queries are not run.

### Dialer testing results with regard to IOPs

We also collected Perfmon data during some Interaction Dialer testing:

- Interaction Dialer scenario #1
- Interaction Dialer scenario #2

#### Interaction Dialer scenario #1

- 40cps with about a 10% connect rate, recorded
- 5000 calls maximum
- One campaign
- Controlled database access (few database queries during this testing)

Perfmon Counter	Operating System		SQL Server Data Files		SQL Serv Files	er Log	SQL Server Transaction Log Files	
	C:\Avg	C:\Max	D:\Avg	D:\Max	E:\Avg	E:\Max	F:\ Avg	F:\Max
PhysicalDisk> Disk Transfers/sec	127.514	833.67 4	81.54	3183.79	41.545	386.037	1.151	28.154
PhysicalDisk> Disk Reads/sec	18.45	452.57 9	64.069	3174.05	0.001	0.266	0.191	13.343
PhysicalDisk> Disk Writes/sec	109.063	797.66 3	17.479	452.32	41.544	386.037	0.96	14.811

#### Interaction Dialer scenario #2

- 40cps with about a 10% connect rate, recorded
- 5000 calls maximum
- 18 campaigns
- Controlled database access (few database queries during this testing)

Perfmon Counter	Operatin	g System	SQL Server Data Files		SQL Server Log Files		SQL Server Transaction Log F	
	C:\Avg	C:\Max	D:\Avg	D:\Max	E:\Avg	E:\Max	F:\ Avg	F:\Max
PhysicalDisk> Disk Transfers/sec	175.21	754.677	2224.305	5476.231	184.164	510.797	4.88	95.97
PhysicalDisk> Disk Reads/sec	85.292	466.683	2084.351	5418.996	0.041	2.668	2.304	45.951
PhysicalDisk> Disk Writes/sec	89.918	549.142	139.954	1503.727	184.123	510.797	2.577	50.019

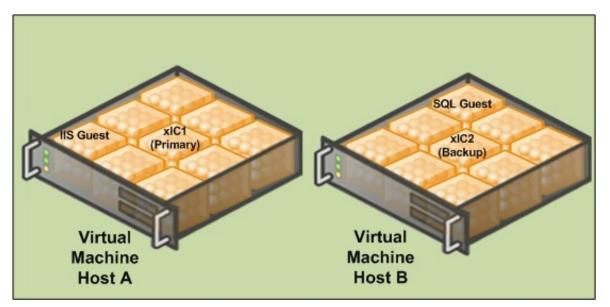
Pay attention to the **Maximum** values but consider them differently from the **Average** values. For example: A database query during the test would make the **Disk Read/sec Maximum** higher than if the additional queries are not run.

# Hyper-V Live Migration and VMware VMotion

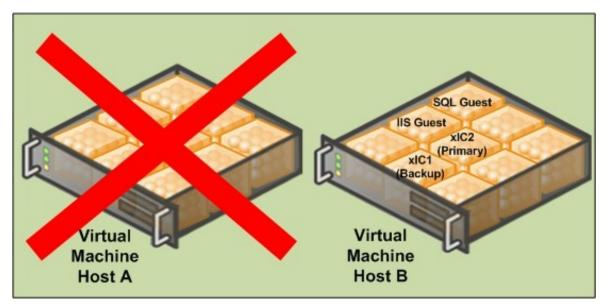
Redundancy is built into the full suite of PureConnect products. The fact that redundancy is already available gives the PureConnect software application layer awareness.

For a standard CIC server pair running with a Primary and a Backup, the application state is not replicated, nor would it be desirable. Problems such as memory corruption, viruses, or application faults would be replicated as well.

In the diagram below, the Primary Server (IC1) is a guest virtual machine on Host A and the Backup Server (IC2) is a guest virtual machine on Host B.



If Power is lost to Host A, the VM software detects the failure and tries to restore the servers running on Host A.In the meantime, the server on Host B has taken over the call processing. The state information is lost just as it would be with a real server.



It is not recommended to move VMs handling load in production. In lab testing, the timing can be sensitive on machines handling multiple interactions per second. Some real-time data can be potentially lost. It is for this reason that-in a VMware environment - we strongly recommend assigning VMotion traffic to a dedicated NIC.Live Migration traffic should also run on a separate NIC away from the guests and management traffic.

It is a best practice to run redundant PureConnect products on separate physical hosts to take advantage of the hardware redundancy they afford. If a host restarts (even in a clustered environment), all guests on that host are restarted. Running similar guests on the same host does not provide the flexibility for services driver updates and software updates to a host.

#### Important!

Test your resiliency strategy before going into production. Ensure that the guests can fail from different hosts in the cluster without causing a licensing issue.

VMware High Availability is a feature that provides multiple hosts in a cluster with the capability to recognize when a vSphere host failure has occurred and to respond to the resultant failure of guest virtual machines. Any guest virtual machines that were on the failed host are powered off (like a power failure on physical servers). This may be fine for redundant services like Off-Host Session Manager, but an unscheduled restart of a CIC server during business hours is typically unacceptable. To mitigate this risk present in any virtualization platform, we recommend the use of Switchover systems to maintain the best fault tolerance available.

Many times an administrator does not know what host is running a guest in a large VM environment. Consider this scenario when running multiple non-redundant applications on a single server even with a cluster. When using VMware Distributed Resource Scheduler (DRS), we recommend creating rules to prevent VMotion from moving both servers to the same host, rack, and circuit where possible.

VMware introduced Fault Tolerance (FT) in vSphere 4.0. This feature creates a secondary copy of the virtual machine on a different host in the farm and replicates all instruction to this secondary machine. If the host of the FT enabled virtual machine fails, the secondary continues on as the host and a new clone is created. Fault tolerance can avoid a restart of a virtual machine if the physical host fails. However, it does not replace application level failover as the FT-created clone cannot be managed independently of the FT-enabled virtual machine (that is, a restart affects both). There are several requirements that must be met, including a limit to one virtual CPU (vCPU). If the virtual machine running PureConnect products requires more than one vCPU to meet the needs of your environment, this feature will not be available to it.

The Testing department has not yet performed an analysis of the FT feature.

#### Important!

We highly recommend that you first test the Fault Tolerance feature in vSphere to ensure that it is meeting your expectations before moving it forward to a production environment.

# Data protection

There are a number of software solutions available for backing up VMs.Backup Exec, Microsoft Data Protection Manager, Acronis, and ARCServe are a few third-party solutions.SANs and the native features of the virtualization vendor may also provide some solutions.Bare metal recovery is simplified with virtualization and works well.Many solutions have the ability to throttle the bandwidth and set hours for restriction.Most servers no longer require downtime for a complete backup.

The most important thing to validate is that the solution you chose does not disrupt the performance of the VM guest if scheduled downtime is unacceptable for your environment. For example, in a Switchover pair the Secondary server switches and becomes the Primary if the backup software causes any network disruptions or significant delay to the guest. Using a tool like the SIP Bulk Caller can help test the readiness of a backup solution before it is used in production.

Most vendors tell you that a snapshot is not a sufficient backup. A snapshot in Hyper-V is not the same as VMware. If you delete a snapshot in Hyper-V, don't restart the machine and then continue to run for an extended time. The time it takes to merge the differencing disk becomes exponentially longer. The next time the VM is restarted, such as for a software update or server maintenance, the differencing disk will be merged with the production VHD. During that time, the VM is not available until the merge completes. In lab tests, we have also observed a performance hit when using a snapshot in Hyper-V.

#### Important!

We recommend not using snapshots as a backup of your configuration as they cause a Switchover of the CIC server.

# Logging drive

PureConnect uses a feature called Application Buffering, which buffers tracing data before it is written to trace log. Application Buffering uses a default size of 64 KB. This behavior has an override with an environment variable. The ININ\_TRACE\_BUFFERSIZE environment variable allows buffer size to be adjusted from 0 (off) through 512. You specify size in kilobytes, so 512 would be 512 KB.

### Windows Disk Compression on Logging folders

Consider using Windows Disk Compression on your Logging folder. This compression is only supported on the trace logs and not the entire drive or PureConnect program files.

Advanced Attributes
Choose the settings you want for this folder. When you click OK or Apply on the Properties dialog, you will be asked if you want the changes to affect all subfolders and files as well.
Archive and Index attributes
Folder is ready for <u>a</u> rchiving
Allow files in this folder to have contents indexed in addition to file properties
Compress or Encrypt attributes
Compress contents to save disk space
Encrypt contents to secure data
OK Cancel

It is possible to put tracing on a separate disk for other reasons.Many times, the cost of SAN disk space is much more expansive than another disk solution. PureConnect has been designed to trace less at default and verbose tracing levels thereby using less disk space.

#### Note:

For sites that may require increased tracing for troubleshooting purposes, it is highly possible that more than the minimum disk requirement will be needed. In some cases where increased tracing was performed, 600GB was the increased disk size.Your individual requirements and results may vary.

Another consideration is if you want to back up the tracing data.Depending on the backup strategy and solution chosen, it may not be possible to back up the guest without also backing up the logging drive.For example, VMs that are backed up at the host level with data position measurement (DPM) get all the drives so that you cannot choose what to exclude.You could back up the machine at the guest level to get more granularity.

# Disk type and size

Hard disks are recommended over dynamic disks. Hard disks give some performance benefit but take longer to initialize. You must properly scope the drive space and a hard disk guarantees the PureConnect products have the space they need.

- In Hyper-V, it is possible to oversubscribe storage with dynamic VHDs. As a best practice, use fixed VHDs, especially on a SAN.
- In VMware, virtual disks are created as VMDK files and can use thick or thin provisioning. Thick provisioning reserves all of the capacity up front. Thin provisioning dynamically grows and exists to allow increased storage density with an eye toward adding storage later as it is consumed. Both types require zeroing of the storage before data can be written. From a performance perspective, VMware has shown that the difference between thick and thin provisioned volumes is negligible both before and after zeroing (<a href="http://www.vmware.com/pdf/vsp\_4\_thinprov\_perf.pdf">http://www.vmware.com/pdf/vsp\_4\_thinprov\_perf.pdf</a>).

# Importance of a testing environment

We strongly recommend that you create a robust testing environment to ensure that you can simulate the load of a production environment.

Careful planning, design, and implementation cannot account for operational variables. Prove the concepts on a smaller scale before trying to deploy them. Discuss changes and document them.

# Good things to know

Running with guest enhancers Identifying a virtual machine from the PureConnect logs Hosts with mismatched CPUs, MAC addresses, and licensing

### Running with guest enhancers

We test with guest enhancers enabled. It is easy to forget guest enhancers. It is important that you run your guest OS with the vendor recommended enhancer. VMware provides VMware Tools to improve the graphics, synchronize the time, and improve overall performance. Running a guest on Windows Server 2012 R2 or newer already has the Integrated Services installed.

### Identifying a virtual machine from the PureConnect logs

You can determine when a machine is running on a virtual machine by viewing the log header of any log files:

🍣 ININ L	og Viewer - [ININ Log - C:\Users\Admini	strator.CUST10\Deskt	op\LOAD1MSininmediaserver_7.ininlog]		_
File	Edit View Filter Search Tools	Windows Help			-
×   124				cpp   🐻 + 🔞 + 🐻 +   🌏	
			🕨 🕈 🚺 🔚 [] [] 🖾 🕅 😭 📢		
Messa	ace		Timestamp (C) Topic	Thread •	
	Sinkworeste Ion() : C:Mindoweltemplinin tra	cing/2011-08-25/ininmedi	a 10-29-27 /956250 0000 [Svetem Tonic]		1
Mainf					
Servi	····· Header 0 - C:/Windows/temp/inin_tracir	Name	Value	<u> </u>	
Mainf		TZNAME	Eastern Daylight Time		
i3dist		TZOFFSET	240		
i3dist i3dist		UUID	52c0ec9c-53f8-421c-8d83-a50885ab9033		
i3dist		VERSIONINFO.file_ve			
i3dist		the second se	EIC 4.0 SU 1 Pre-release		
🛅 i3dist		cpu_info	Family=6Brand=0Last Basic Leaf=11Last Exte		
i3dist		host_name	LOAD1		
💼 i3disp 💼 Dispa		loaded_modules	<modules><moduleinfo name="ace_ssl" td="" type<=""><td></td><td></td></moduleinfo></modules>		
Servi		machine_type	Intel Pentium Pro		
Confi		os_type	Windows NT 6.1		
Confi Confi		os_ver	Build 7601 Service Pack 1		
i3soc		process_id	1464		
i3soc i3soc		subsystem_name	ininmediaserver		
i3soc		user_name	LOAD1\$		
Globa		write_buffer_size	65536		
🛅 Globa			(14) X		
Globa	Hypervisor present (				
Hmp5	Hypervisor Vendor	d='Microsoft	Hv'		
Confi .				<u> </u>	
Confi	AMD7 Hypervisor Interface	e id=Hv#1 ((	IX31237648)	<b>A</b>	
iccert 🔛	AMD Advanced Power Management THERMI AMD Advanced Power Management hardware				
4 incort	AMD Advanced Power Management software	thermal control=No			
Message	AMD Advanced Power Management 100 Mhz	multiplier control=No			
	AMD Advanced Power Management Hardware Hypervisor present (running in a VM)=Yes	P-State control=No			
BinLogSir	Hypervisor present (running in a vivi)=res Hypervisor Vendor Id='Microsoft Hy'				
	Hypervisor Interface Id='Hv#1' (0x31237648)			_	
1					
				Close	
				Close	

### Hosts with mismatched CPUs, MAC addresses, and licensing

Starting in PureConnect 2020 R2, virtual cloud enforcement allows licensing support for virtual cloud environments that eliminates the need for a host ID unique to the machine. Legacy licensing remains an option if you prefer. For more information about licensing, see <u>PureConnect Licensing Technical Reference</u>.

When using legacy licensing, you may encounter the following issues.

#### Common issue

When a license is generated for the CIC server, it requires a CPUID and the MAC address to generate a HOSTID. To ensure that the license will continue to function when a VM host becomes part of a cluster, the CPUID and MAC address must be managed.

The first component of the HOSTID, the CPUID, can be generalized so that guests can move from host to host in a cluster and maintain the same CPUID. If the CPU types are the same for all hosts in the cluster, the general CPUID is usually not problematic. VMware and Hyper-V both provide some mechanisms to accommodate a consistent CPUID when the hosts are not identical.

Important! Contact the virtualization software vendor if you need assistance in providing a consistent CPUID to guests in a cluster.

Genesys is not responsible for the configuration and performance of your virtualization environment.

**Warning!** The second component of the HOSTID, the MAC address, must also be identical for the CIC server guest when run on a different host. Any changes to a virtual environment after you have generated the CIC server license will likely impact the license. For this reason, you must configure the virtual machine guest to have a static MAC address value. Once you verify that your CPUID and MAC address do not change when the CIC server guest uses different hosts in the cluster, only then should you generate your CIC server license.

The following examples provide common scenarios that result in license issues when the CPUID or MAC address is not maintained across hosts:

**Example #1**: A customer added a host that was running the CIC server guest in a new host cluster, not realizing it would cause the CPUID to change.

**Example #2**: The guest running the CIC server guest does a VMotion or Live Migration onto a new server with a different dynamic MAC address pool. The customer had not configured a static MAC address because the MAC address had never changed in the previous environment.

**Example #3**: The host supporting a CIC server guest failed. The guest was restored on a new host. Even though clustering was not involved, the different CPU platform of the new host machine generated a different CPUID value that invalidated the CIC server license.

**Important!** Always test your resiliency strategy before putting CIC guest VMs into production. Ensure that the guests can move to different hosts in the cluster without causing a licensing issue.

#### Rare issue

A host should be running with the same version of sockets if it has more than one. It is possible to buy a server with one socket and then later upgrade the machine with another socket. The additional socket can cause a situation where the CIC license check fails because the stepping ID, for example, can be different even though the sockets appear to be the same model and clock speed.

The CPUID instruction used for processor identification is different from the CPU with which the license was originally generated. Migration of a virtual machine that is not part of a cluster to another host causes a licensing failure because the CPUID used for the HOSTID is different.

# Change Log

Date	Changes
20-May-2011	Initial Draft
06-June-2011	Got some feedback from CaaS
09-June-2011	Input from Testing Team
01-September-2011	More Updates based off Testing Results
07-September-2011	Changes for Licensing, and Log Header info
19-September-2011	Renamed tables for "Supported" and "Not Supported" for virtualization
04-October-2011	Copyediting
31-October-2011	Added new section "Running with Guest Enhancers".
06-November-2011	Added Nuance ASR to "Not Supported" table
16-January-2012	<ul> <li>Added new section "Using a Virtualized Interaction Media Server in Development Environment".</li> <li>Updated copyright information.</li> </ul>
09-March-2012	Added ASR Server Nuance Recognizer as "Supported on VMware only" and changed the table description.
20-April-2012	Added information about Vmware HA and Switchover in the "Hyper-V Live Migration and Vmware vMotion" section.
20-November-2012	Major Rewrite to accommodate Virtual Media Server and Large sized VMs
07-December-2012	Light edit (Acrolinx).
14-December-2012	<ul> <li>Created new section "Virtualized Interaction Media Server in a Development and Testing Environment" to clarify that virtual Interaction Media Server is supported only in these environments.</li> <li>Provided additional information on IOPs and sizing and performance for virtual IC server guests.</li> </ul>
18-December-2012	<ul> <li>Moved Interaction Media Server table row from "Supported on VMware Only" table to "Supported for Virtualization (Hyper-V and VMware)" table."</li> <li>Moved section "Licensing a Virtualized Interaction Media Server in a Dev and Testing Environment" after the Hyper-V section since it applied to any virtualized Media Server, and edited heading level.</li> <li>Added qualification statements to section "Virtual Interaction Media Server Guest in a Hyper-V Environment."</li> </ul>
19-July-2013	Added content on virtualization support for Interaction Media Server.
02-May-2014	<ul> <li>Updated copyright and trademark statements.</li> <li>Updated content for using Interaction Media Server in a virtual machine.</li> <li>Added third-party ASR product information.</li> <li>Added content advising against usage of snapshots as a means of configuration backup.</li> <li>Added content to clarify IC server licensing with regards to virtualization and redundancy.</li> <li>Applied general editing.</li> <li>Added statements regarding responsibility of the virtualization environment.</li> <li>Added e-mail address for virtualization inquiries.</li> </ul>
14-July-2014	Corrected content regarding performance expectations for Interaction Media Server in a virtual environment.
08-August-2014	<ul> <li>Updated documentation to reflect changes required in the transition from version 4.0 SU# to CIC 2015 R1, such as updates to product version numbers, system requirements, installation procedures, references to Interactive Intelligence Product Information site URLs, and copyright and trademark information.</li> <li>Added Windows Server 2012 R2 as a supported operating system</li> <li>Removed content regarding Windows Server 2003 as it is no longer supported</li> </ul>

02-March-2015	<ul> <li>Updated "Copyright and Trademark Information" page</li> <li>Updated content to reflect changes in corporate policy removing support for virtualization of Interaction Media Server</li> <li>Minor edits</li> </ul>
12-March-2015	Removed "Resources" section that contained URL addresses to obsolete reference material for HP servers and Microsoft Hyper-V
13-October-2015	<ul> <li>Updated cover page for corporate branding</li> <li>Updated "Copyright and trademark information" page</li> <li>Minor edits</li> </ul>
02-February-2016	Added content describing the differences between emulated and paravirtualized/synthetic network adapters available in hypervisors.
03-March-2016	Corrected erroneous e-mail address in "Change Log"
27-May-2016	Updated minimum recommended hardware requirements for the hypervisor host and guest virtual machines in <u>Hardware recommendations for a host</u> .
05-January-2017	<ul> <li>Updated Copyright and Trademark Information page</li> <li>Added ESXi version 6.X as a validated hypervisor in <u>Virtual machine requirements for Interaction Media</u> <u>Server</u></li> <li>Added content and links to testlab.genesys.com for the latest tested virtualization products and versions</li> </ul>
24-March-2017	<ul> <li>Updated instances of organization name</li> <li>Removed e-mail address for submission of hardware specifications</li> <li>Minor rebranding</li> </ul>
28-April-2017	Updated documentation to reflect the removal of Interaction Client Web Edition.
24-August-2017	<ul> <li>Updates to important notes in "Products not supported for virtualization" section and "Virtualizing Interaction Media server in a production environment" section to clarify that virtualization of Interaction Media Server is only for on-premises installations of PureConnect, and does not apply to PureConnect Cloud.</li> <li>Rebranding. Updated title page, copyright, terminology.</li> </ul>
12-January-2018	Conversion to HTML.
20-February-2019	Updated "Virtual machine requirements for Interaction Media Server" and "Required Interaction Media Server/CIC server configuration" topics with Azure information.
28-February-2019	Fixed misspelled word.
30-July-2019	Reorganized the content only, which included combining some topics and deleting others that just had an introductory sentence such as, "In this section".
04-February-2020	Updated "Virtualizing Interaction Media Server in a production environment" section with results from latest testing.
28-February-2020	Updated "Very large implementation" section with results from latest testing.
01-April-2020	Updated Dialer CCS GB ram requirement with results from latest testing.
17-April-2020	Updated these topics with latest testing results: Multiple NICS topic, Hyper-V NIC Configuration on HP Servers topic, Locally attached storage topic. Added Virtualizing PureConnect in Azure topic.
30-April-2020	Removed duplicate content for "common issue" and "rare issue".
06-May-2020	Updated Good things to know with latest testing results.
28-May-2020	Updated media server information in Products not supported for virtualization section.